# **BOSCH**

# Pressure Sensor Fluid PSS-140/260/420/600



▶ Application: 0 to 140, 260, 420, 600 bar

► Response time: 2 ms

▶ Pressure reference type: Absolut

▶ Power supply: 5 V

▶ Weight: 35 g

The PSS is specially designed to measure absolute pressure in gasoline direct injection applications. This sensor is also compatible with other kind of fluids e.g. Diesel, engine oil, transmission oil or brake fluid.

The sensor uses a thin layer technique to achieve high accuracy pressure measurements. The stainless steel measuring cells with piezoresistive bridges are hermetically welded with stainless steel pressure ports. The internal reference ensures ambient pressure independent measurements.

The main benefits of this sensor are its high accuracy, its wide measurement range and its robust and compact design.

# **Application**

Application and max. pressure	Please see Variations
Pressure reference type	absolute
Operating and media temp. range	-40 to 130°C (140°C)
Storage temp. range	-30 to 60°C
Max. vibration	$210  \text{m/s}^2$ at $147  \text{to}  1,350  \text{Hz}$ $175  \text{m/s}^2$ at $1,350  \text{to}  2,000$ Hz

# **Technical Specifications**

#### **Variations**

PSS	-140	-260	-420	-600
Application (bar) 0 to	140	260	420	600
Max. pressure (bar)	180	320	560	660
Sensitivity at $U_s = 5 \text{ V}$ (mV/bar)	28.57	15.38	9.52	6.67

#### Mechanical Data

Male thread	M10 x 1
Wrench size	27 mm
Installation torque	22 ± 2 Nm in aluminum 32.5 ± 2.5 Nm in steel
Weight w/o wire	35.2 g
Sealing	sealed cone

#### **Electrical Data**

Power supply U <sub>s</sub>	4.75 to 5.25 V
Max power supply U <sub>s</sub> max	16 V
Full scale output U <sub>A</sub>	10 to 90 % $U_{\rm S}$ ratiometric
Current I <sub>s</sub>	12 mA

#### Characteristic

Load capacity	10 nF
Output resistance	10 Ohm
Tolerance (FS)	+ 1 % (0 to 100°C) + 1.5 % (-40 to 0°C and 100 to 130°C)
Sensitivity	Please see Variations
Offset	$500  \text{mV}$ at $U_S = 5  \text{V}$

# **Connectors and Wires**

Connector	Bosch Compact
Mating connector	3-pole Compact D261.205.366-01
Pin 1	Gnd
Pin 2	Sig
Pin 3	U <sub>s</sub>

# **Installation Notes**

The PSS- can be connected directly to most control units. Please consider the TCI for the electrical connection of the sensor.

The sensor has a protection for overvoltage, reverse polarity and short-circuit.

Please do not fix the sensor directly to the engine block to avoid undesired strong vibrations.

Each mounting orientation is possible.

Please consider using the adapter F02U.002.711-01.

The sensor meets all EMV, EMC and ESD automotive standards.

Please find further application hints in the offer drawing and free download of the sensor configuration file (\*.sdf) for the Bosch Data Logging System at our homepage.

#### **Safety Note**

The sensor is not intended to be used for safety related applications without appropriate measures for signal validation in the application system.

# **Legal Restrictions**

Due to embargo restrictions, sale of this product in Russia, Belarus, Iran, Syria, and North Korea is prohibited.

# **Ordering Information**

Pressure Sensor Fluid PSS-140 Order number 0261.545.053

Pressure Sensor Fluid PSS-260 Order number 0261.545.040

Pressure Sensor Fluid PSS-420 Order number 0261.545.136

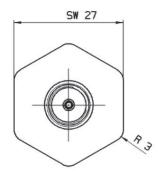
Pressure Sensor Fluid PSS-600 Order number 0261.B23.789-07

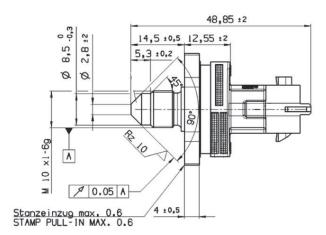
#### Accessories

#### Adapter

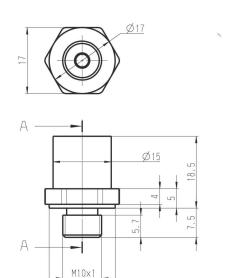
Order number F02U.002.711-01

#### **Dimensions**

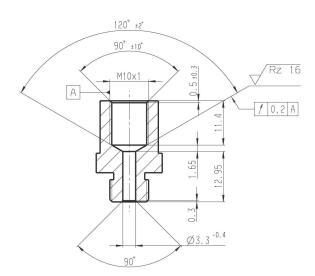




Sensor



Ø17



Adapter

# Represented by:

Europe:
Bosch Engineering GmbH
Motorsport
Robert-Bosch-Allee 1
74232 Abstatt
Germany
Tel.: +49 7062 911 9101
Fax: +49 7062 911 79104
motorsport@bosch.com
www.bosch-motorsport.de

North America:
Bosch Engineering North America
Motorsport
38000 Hills Tech Drive
Farmington Hills, MI 48331-3417
United States of America
Tel.: +1 248 876 2977
Fax: +1 248 876 7373
mptorsport/phosch com motorsport@bosch.com www.bosch-motorsport.com

Asia-Pacific:
Bosch Engineering Japan K.K.
Motorsport
18F Queen's Tower C, 2-3-5 Minato
Mirai Nishi-ku, Yokohama-shi
Kanagawa 220-6218
Japan
Tel.: +81 45 650 5610
Fax: +81 45 650 5611
www.bosch-motorsport.jp

Australia, New Zealand and South Africa: Robert Bosch Pty. Ltd Motorsport 1555 Centre Road Clayton, Victoria, 3168 Australia Tel.: +61 (3) 9541 3901 motor.sport@au.bosch.com